Data Display S.r.l.

This file should help you to find easily serial numbers and essential information of our products to compleate your RMA application

SAMSUNG

To get an RMA no we need following informations:

- Lot Number
- Internal revision code
- Inspected work year/week
- Parts Name

A nameplate bearing followed by is affixed to a shipped product at the specified location on each product.

(1)Parts number : LTA150XH - L06
(2)Revision : Two letter
(3)Control code : One letter
(4)Lot number : X X X X XXXXXX

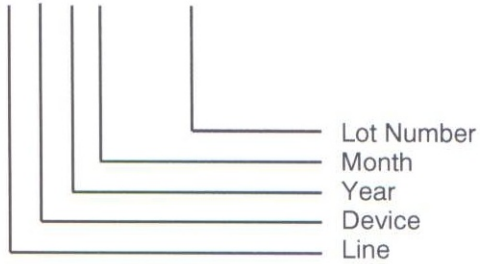

(5) Nameplate Indication

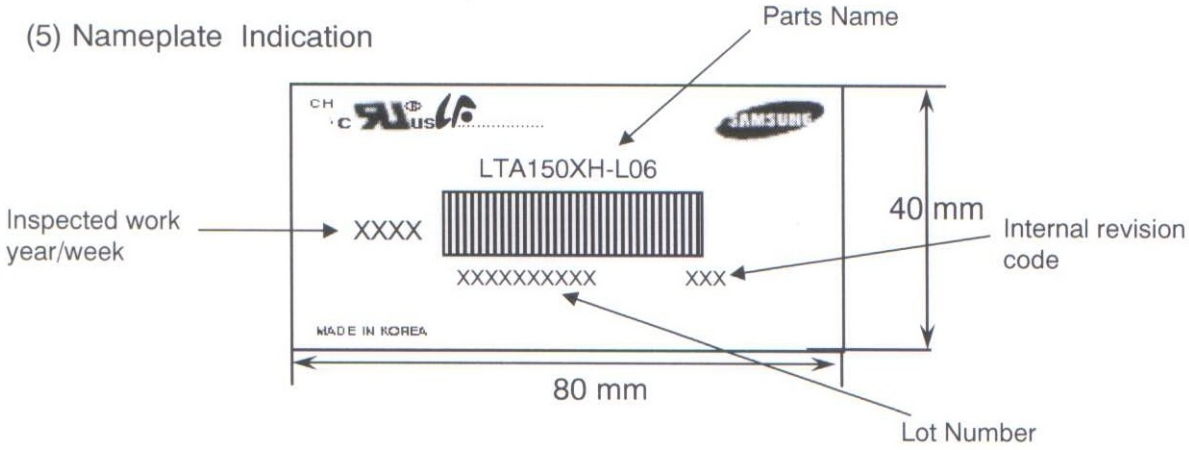

CMO

To get an RMA no we need following informations:

- Model Name
- Rev. XX
- Serial ID

.1 CMO MODULE LABEL

The barcode nameplate is pasted on each module as illustration, and its definitions are as following explanation.

(a) Model Name: G150X1 –L02

(b) Revision: Rev. XX, for example: C1, C2 …etc.

(c) Serial ID: X X X X X X X Y M D L N N N N

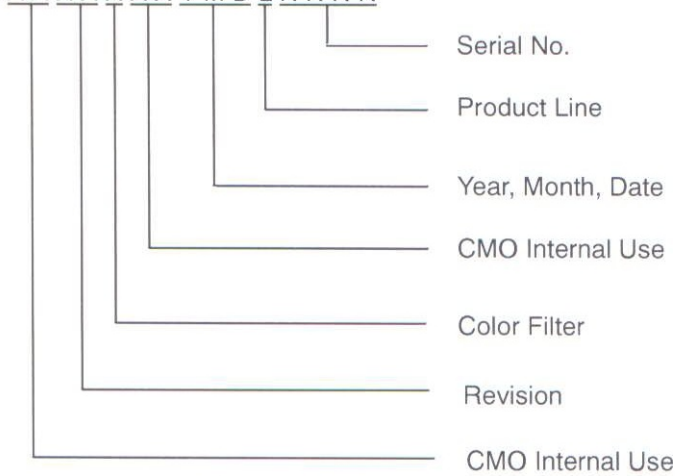

Serial ID includes the information as below:

(a) Manufactured Date: Year: 1~9, for 2000~2009

Month: 1~9, A~C, for Jan. ~ Dec.

Day: 1~9, A~Y, for 1st to 31st, exclude I and O

(b) Revision Code: cover all the change

(c) Color Filter: 0 ->CMO, 2 -> Toppan

(d) Serial No.: Manufacturing sequence of product

(e) Product Line: 1 -> Line1, 2 -> Line 2, …etc.

OPTREX

To get an RMA no we need following informations:

- Products Name of Optrex
- Products Name
- Date Code, Serial Number, Factory Sign

Products number label is constructed as below;

• •Brand Name, Symbol

••OPTREX

• •Products Name of Optrex
ex. T51512D121-FW-A-AA

• •Products Name
ex.1: AA121SK26 ex.2: AA150XA03 B

• •Production Key Number(13Digits)
(ID Number for Production Control)

• •Date Code• Serial Number, Factory Sign• •

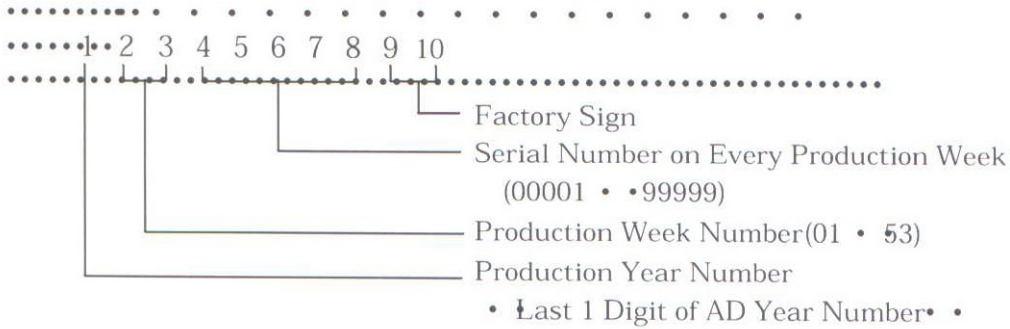

LG

To get an RMA no we need following informations:

- Lot Mark

8-1. Designation of Lot Mark

a) Lot Mark

A	B	C	D	E	F	G	H	I	J	K	L	M

A,B,C : SIZE
D : YEAR
E : MONTH
F,G : PANEL CODE
H : ASSEMBLY CODE
I,J,K,L,M : SERIAL NO.

Note

1. YEAR

Year	97	98	99	2000	2001	2002	2003	2004	2005	2006	2007
Mark	7	8	9	0	1	2	3	4	5	6	7

2. MONTH

Month	Jan	Feb	Mar	Apr	May	Jun	Jul	Aug	Sep	Oct	Nov	Dec
Mark	1	2	4	4	5	6	7	8	9	A	B	C

3. Serial No

Serial No.	1 ~ 99,999	100,000 ~
Mark	00001 ~ 99999	A0001 ~ A9999, - - - - , Z9999

b) Location of Lot Mark

Serial NO. is printed on the label. The label is attached to the backside of the LCD module.
This is subject to change without prior notice.

Prisma & Artista

To get an RMA no we need following informations:

- Serial number (red)
- PA-xx-xxx number

Prisma ECO II

-00-R0-T0

FW-PRISMAECOII-00-00010-R12

PA-11-010 T-51512D121J-FW-A-AB

Cable

To get an RMA no we need following informations:

- Material number-index
- Calender week, year